Pre-Collection Workshop

2015-2016 TEACHER AND STUDENT CONNECTION (TASC)



Session Agenda

- Getting Started: What you should know
- TASC Collection Overview
- Special Notes
- Reports and Documents
- Help Resources
- Question & Answer Session





Getting Started: What you should know

- Provides a limited connection to educators;
- You <u>Do</u> <u>Not</u> have to send for all educators



TASC Collection Overview





TASC Collection Overview

Purposes of TASC Records

Provide An educator, course, and student link:

- Provide educators a link to current students' data in Center for Educational Testing and Evaluation (CETE) accounts for interim assessments and cPass;
- Populates the student's course information in the Migrant system for the purpose of state and federal reporting;
- Create a teacher's roster for the Kansas Fitnessgram (K-FIT) application;
- Create list of Pre-K students to report survey data in Success in School; and
- Provide data through the Student Record Exchange for students that move between schools.



TASC Collection Overview Submission Window

- Any time the KIDS Collection System is open.
- Because other applications may be dependent upon a TASC record, they will be sent early in the school year.
- TASC Records must be submitted in a batch by themselves—they cannot be mixed in a KIDS batch with other record types (such as ENRL, TEST, ASGT, etc.).





TASC Collection Overview Students to Submit

- Pre-K through Adult
- Public school students
- Accredited private schools students
- 4-year-old At risk program participants



TASC Collection Overview Who Submits?

 Educator School Identifier for which the student's educator and course will be reported in EDCS





TASC Collection Overview Data Elements

Field Number	Excel Column	Field Name	TASC
C1	Α	Record Type	R
C2	В	Student's Accountability School Identifier	R
C3	С	Student's Legal Last Name	R
C4	D	Student's Legal First Name	R
C5	E	Student's Legal Middle Name	0
C6	F	Student's Generation Code	0
C7	G	Student's Gender	R
C8	Н	Student's Date of Birth	R
C9	1	Student's Current Grade Level	R
C10	J	Student's Local Identifier	0
C11	K	Student's Hispanic Ethnicity	R
C12	L	State Student Identifier	R
C13	M	School Year	R
C14	N	Student's Attendance School Identifier	R
C15	0	Student's Comprehensive Race	R
C16	P	Educator School Identifier	R
C17	P	State Subject Area Code	R
C18	Q	State Course Identifier	R
C19	R	Local Course ID	0
C20	s	Course Status	R
C21	T	Educator School Identifier	R
C22	U	Educator's Last Name	R
C23	V	Educator's First Name	R
C24	W	Educator's Middle Name	0
C25	X	Educator's District Email Address	0
C26	Y	User Field 1	0
C27	Z	User Field 2	0
C28	AA	User Field 3	.0

R	Required = Must contain a valid non-blank value
R*	Required = Must contain a valid non-blank value, including zero
X	Required = Must contain a valid non-blank value or must be blank; blanks will be considered a null value.
0	Optional = Must contain a valid non-blank value or must be blank; blanks will be considered no response. Field will be validated and stored if submitted.

no response. Field will be validated and stored if submitted.

Blank Values submitted in these fields will not be validated or stored on the indicated Record Type.

Must be blank



Special Notes





Special Notes Unique Records

C12: State Student Identifier

C13: School Year

C16: Educator School Identifier

C17: State Subject Area Code

C18: State Course Identifier

C21: Educator Identifier

The most recently submitted record for each **complete** set of fields above will be considered the "current" information for that student and course.

Records are considered unique not by one data element but by the set of data elements listed above.



Special Notes Validations:

All TASC Records must contain:

- State Student Identifier (SSID) that exists in the KIDS Assignment System
- Educator School Identifier is a valid school in the Directory
- State Subject Area Code and State Course ID combination is valid for the state
- Educator ID is a valid identification number

Validations are done at the state level. No validations are done to connect a student, teacher, or course to a particular school or district.





Special Notes Undoing Records:

To undo a previously submitted TASC record that was submitted in error, submit a new TASC record with '99'=Record Submitted in Error in the Course Status field, and the same values from the previously submitted record in the following fields:

- C12: State Student Identifier
- C13: School Year
- C16: Educator School Identifier
- C17: State Subject Area Code
- C18: State Course Identifier
- C21: Educator ID



Special Notes:

Undoing a TASC Record

C1: TASC

C12: 5559555955

C13: 2016

C16: 1712

C17: O1

C18: 052

C20: 01

C21: 9995999599

C1: TASC

C12: 5559555955

C13: 2016

• C16: 1712

C17: 01

C18: 052

C20. 99

C21: 9995999599



- Fitnessgram (K-FIT)
- KITE
- Success in School
- Migrant Student Courses



Kansas Interactive Testing Engine (KITE): TASC records are NOT required for a test ticket to be generated for State assessment purposes.

In order for someone with a Teacher role to set up Interim assessments and cPass assessments for students in a roster in KITE, TASC Records must be submitted to the KIDS Collection System.

For more information about KITE, visit this website: http://www.ksassessments.org/kite. ® (KITE)TM



Special Notes

TASC and Class Rosters

Kansas Fitnessgram (K-FIT): The K-FIT application provides physical education teachers a tool to facilitate fitness testing results to students and parents. TASC Records are required to populate the student lists in the K-FIT application.

The State Subject Area Code must be one of the following:

- 08: Physical, Health, and Safety Education (secondary)
- 58: Physical, Health, and Safety Education (ms/jr. high)
- 88: Physical, Health, and Safety Education (elementary).



Success in School: The Success in School application collects school readiness data for 4-year-old At-Risk and 4-year-old preschoolers. The roster of students available for selection in Success in School is based on the TASC Records submitted to the KIDS system for that teacher. This requires that TASC Records be sent for 4-year-old-At-Risk and 4-year-old preschool students in the fall.



Migrant Student Courses: Migrant students' course data will automatically populate in the Migrant system when the district submits TASC data to KIDS Collection.

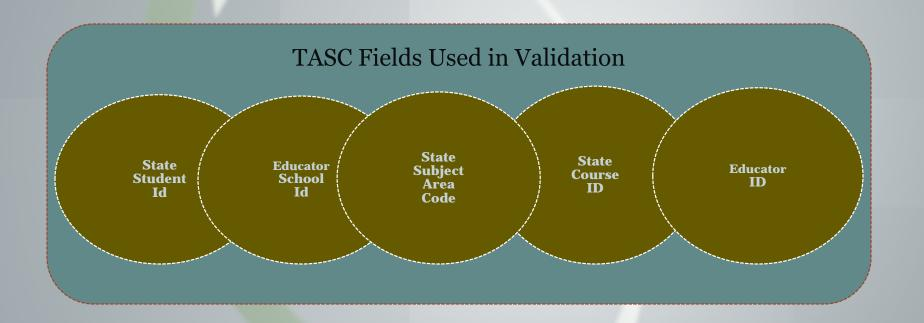


Accredited Private Schools: Accredited private schools should submit TASC Records according to the guidance outlined above.



Special Notes

TASC and Class Rosters







Reports and Documents: TASC Record Submissions



The detailed descriptions of each report available in the KIDS Collection System may be found on the KIDS project website http://kidsweb.ksde.org/ under the "Report Descriptions" tab or by visiting this website: http http://kidsweb.ksde.org/Report-Descriptions. The follow reports are particularly important to TASC submissions:

Standard Reports:

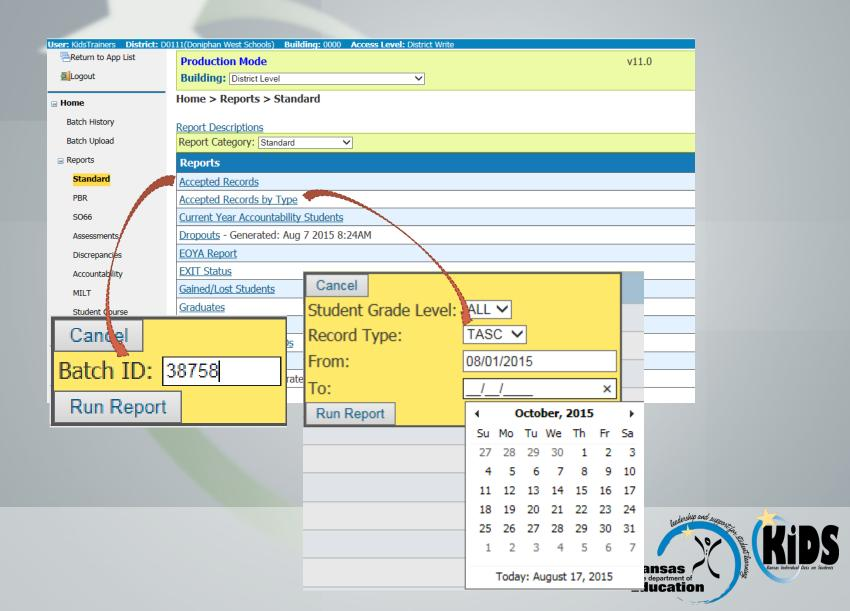
- Accepted Records (Batch)
- Accepted Records by Type—TASC

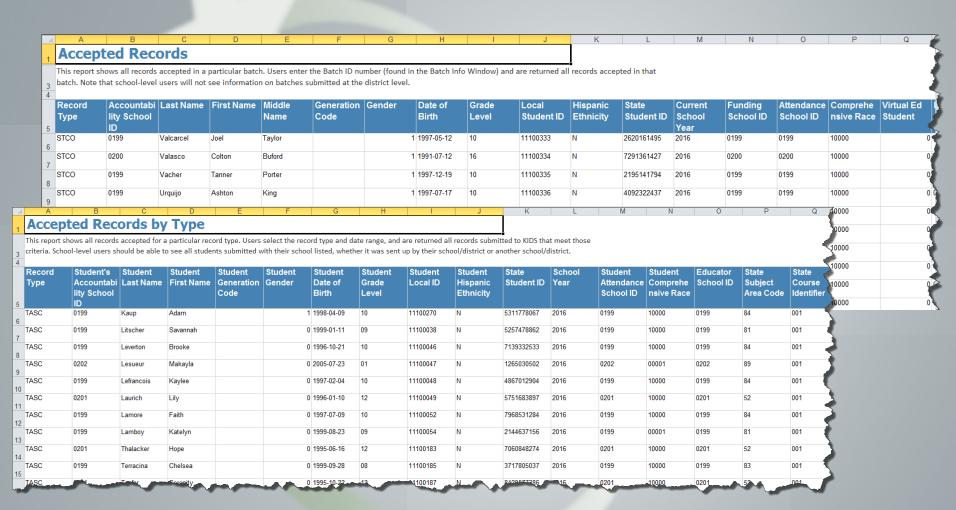
Student Course:

Current TASC Records











User: KidsTrainers District: D0	111(Doniphan We	st Schools) Building	: 0000 Acces	ss Level: Distric	ct Write									
Return to App List	Production	Mode			v11.0									
Logout	Building:	District Level		~	v									
□ Home	Home > Rep	ports > Standard												
Batch History	Report Descri	intions												
Batch Upload	_	JOry: Student Course	V	С	ancel									
☐ Reports	Reports		Sta	State Student ID: 1880808501										
Standard	Current STCC	O Records		St	udent Acc	countabil	ity Scho	ol.						
PBR	Current TASO	C Records												
SO66	Current Year Credit by Student			St	Student Attendance School:									
Assessments	Info for STCO				lucator So	chool:								
Discrepancies	Student Course Discrepancy Report			St	State Subject Area Code:								~	
Accountability	<u>Virtual 19 and over STCO Records</u>													<u> </u>
								All 🗸	_					
				St	udent Gra	ade Leve	l:	ALL V						
				Te	acher ID	:								
				R	un Report									
A B	C	D E	F	G	Н		J	K	L	M	N	0	Р	Q }
Current TASC R	ecords													2
This report shows the TASC record			•		r, State Student II	D, Student's Acc	countability Sch	ool, Student's A	ttendance					1
3 School, Student's Grade Level, Edu	ucator School ID, St	ate Course Subject Area	, Course Status,	or Educator ID.										3
Student's Student's St	udents Stud	lent s Student s	Student s	Student s	Student s	Local	Student s	State	School	Student s	Student s	Educator	State	State
Accountabi Last Name Fi	rst Name Mido	dle Generation		Date of	Grade		Hispanic		Year	Attendance	Comprehe	School ID	Subject	Course
lity School 5 ID	Nam	le Code		Birth	Level		Ethnicity			School ID	nsive Race		Area Code	Identifier
7														
8														
10		_	_		-									2



Documents

Consult the following document for additional information when preparing your TASC submissions. Unless specified otherwise below, the most recent version of all documents may be found on the KIDS Project website (www.ksde.org/kids) under the "Documents" tab.

KIDS 2015-2016 Collection File Specifications
 Document: This document serves as the data dictionary for all data elements collected through the KIDS Collection System including TASC data elements.





Help Resources: TASC Record Submissions





Help Resources

Help Resources

In preparing your TASC submissions, you may need technical assistance or reporting guidance. Depending upon the nature of the assistance you need, one or more of the following help resources may be useful.

- <u>kids@ksde.org</u> KIDS Technical Support: KSDE Helpdesk 785-296-7935 or
- K-FIT: Mark Thompson at <u>mathompson@ksde.org</u> or visit this website http://www.kshealthykids.org/HKS_Menus/KFIT_Info.html



Help Resources

Help Resources

- KITE: http://www.ksassessments.org/kite-or (785) 864
 3537 or 1-855-277-9752 or via email at kap_support@ku.edu
- gstuber@ksde.org Success in School: Gayle Stuber at
- <u>dboline@ksde.org Migrant webpage</u>Migrant system: Doug Boline or .
- For training in the KIDS Collection System: visit the KIDS project website at <u>www.ksde.org/kids</u> and go to the "Training" tab.



Q & A



Q & A

- What specific TASC reporting situations are you unsure about?
- What questions do you have about the required TASC data fields?





Thanks for Participating!

Please access the google survey to complete a session evaluation. The link is shown below, but you will also receive the link in an email after this presentation is complete.

Survey - TASC Webinar

